UNIVERSIDAD PARA LA COOPERACION INTERNACIONAL (UCI)

MONITORING AND CONTROLLING METHODOLOGY FOR THE SMALL BUSINESS DEVELOPMENT CENTRE Belize (SBDCBelize)

DEBBIE YELITZA ALFARO

FINAL GRADUATION PROJECT SUBMITTED IN PARTIAL FULFILLMENT OF
THE REQUIREMENTS FOR THE
MASTER IN PROJECT MANAGEMENT (MPM) DEGRE
City of Belmopan, Belize

February 16th, 2017

UNIVERSIDAD PARA LA COOPERACION INTERNACIONAL (UCI)

This Final Graduation Project was approved by the University as partial fulfillment of the requirements for the Master in Project Management (MPM) Degree

Sophia Crawford **TUTOR** Full name must be written **REVIEWER No.1** Full name must be written **REVIEWER No.2** Debbie Yelitza Alfaro **STUDENT**

DEDICATION

I dedicate this project to my mom and dad, Elia and Eduardo Alfaro.

ACKNOWLEDGMENTS

I am very grateful to my parents for pushing me to accomplish my goals.

INDEX OF CONTENTS

APPROVAL PAGE	iii
DEDICATION	iii
ACKNOWLEDGMENTS	iv
INDEX OF CONTENTS	V
INDEX OF FIGURES	vii
INDEX OF CHARTS	viii
ABBREVIATIONS AND ACRONYMS	ix
EXECUTIVE SUMMARY	x
1 INTRODUCTION	1
1.1 Background	1
1.2 Purpose	2
1.3 General objective	2
1.4 Specific objectives	2
2 THEORETICAL FRAMEWORK	3
2.1 Company/Enterprise framework	3
2.1.1 Company/Enterprise background	3
3 METHODOLOGICAL FRAMEWORK	18
3.1 Information sources	18
3.2 Primary sources	21
3.3 Secondary sources	21
3.4 Research methods	24
3.5 Tools	27
3.6 Assumptions and constraints	28
3.7 Deliverables	30
4 RESULTS	32
4.1 Scope	32
4.2 Requirements	33
4.3 Project Scope Statement	33
4.5 Work Breakdown Structure	34
4.6 WB Dictionary	35

4.7 Verifying Scope	38
4.8 Scope Control	38
4.9 Acceptance	38
4.10 Analysis of the Current Project Management Process	39
4.11 Project Management Process According to Project Management Standa	ard . 43
4.12 Internal Monitoring and Controlling Methodology	59
4.13 Templates for Internal Monitoring and Controlling	68
5 CONCLUSIONS	71
6 RECOMMENDATIONS	72
7 BIBLIOGRAPHY	73
8 APPENDICES	75
Appendix 1: Project Charter	75
Appendix 2: FGP WBS	77
Appendix 3: FGP Schedule	79
Appendix 4: Risk Managing Matrix	80
Appendix 5: Project Schedule Template	81
Appendix 6: Project Budget Template	82
Appendix 8: Monitoring Plan Template	84
Appendix 9: Reviewer's Declaration	85

INDEX OF FIGURES

Figure 1: Organizational Structure-SBDCBelize (Source: BELTRAIDE, 2012) 5
Figure 2: Service Offered (Source: BELTRAIDE, 2012)6
Figure 3: Project Characteristics (Source: BELTRAIDE, 2012)7
Figure 4: Project Management Process Group (Source: PMI, 2013)8
Figure 5: Project Life Cycle (Source: PMI, 2013)9
Figure 6: Project Management Process Groups (Source: Roseke, 2012)12
Figure 7: Monitor and Control Project Work: Inputs, Tools & Techniques and
Outputs (Source: PMI, 2013)17
Figure 8: WBS: Monitoring and Controlling Methodology for SBDCBelize(Source:
PMI, 2013)35
Figure 9: Project Management Process Interactions (Source: PMI, 2013) 42
Figure 10: Relationship between 6 process (Source: PMI, 2013)44
Figure 11: Project Management Process Initiating Process Group (Source: PMI,
2013)
Figure 12: Planning Process Group (Source: PMI, 2013)
Figure 13: Monitoring and Controlling Process61
Figure 14: Stakeholder Inputs & Outputs (Source: PMI, 2013) 63
Figure 15: Monitoring and Controlling Cycle64

INDEX OF CHARTS

Chart 1: Process Groups-Documents (Source: Roseke, 2013)
Chart 2: Project Management Process Groups and Knowledge Area Mapping
(Source: PMI, 2013)14
Chart 3: Types of information Sources (Source: Virginia Tech, 2016)
Chart 4: Information Sources (Source: PMI, 2013)23
Chart 5: Research methods (Source: Reference, 2016)25
Chart 6: Tools (Source PMI, 2013)27
Chart 7: Assumptions and constraints (Source: PMI, 2013)
Chart 8: Deliverables (Source PMI, 2016)31
Chart 9: WBS Dictionary: Monitoring and Controlling Methodology for SBDCBelize
Chart 10: Risk Managing Matrix (Source: Caribbean Development Bank, 2016). 68
Chart 11: Project Schedule Template (Source: Caribbean Development Bank,
2016)
Chart 12: Project Budget Template (Source: Caribbean Development Bank, 2016)
Chart 13: Logical Framework Matrix (Source: Caribbean Development Bank,
2016)69
Chart 14: Monitoring Plan (Source: European Communities, 2007)70

ABBREVIATIONS AND ACRONYMS

- BELTRAIDE Belize Trade and Investment Development Service
- FGP Final Graduation Project
- MSME Micro, Small and Medium Enterprise
- PMI Project Management Institute
- SBDCBelize Small Business Development Centre Belize
- TIPS Trade and Investment Promotion Service

EXECUTIVE SUMMARY

Belize Trade and Investment Development Service (BELTRAIDE) is a statutory body of the Ministry of Economic Development, Petroleum, Investment, Trade and Commerce of the Government of Belize with a mandate to attract high-quality investment, develop small and medium enterprises as well as promote export.

BELTRAIDE has been implementing projects since 2003 but without a project management structure. In 2010, the organization was restructured and a post for a project officer was created for the administration and monitoring of the project. The officer did not have any background in project management but acquired the knowledge by administering projects along with the funding agents.

The Small Business Development Centre Belize (SBDCBelize) opened its doors three years ago as a unit of BELTRAIDE, to serve the small business and entrepreneurs sector. Since then, many projects have been implemented by SBDCBelize, concentrating on entrepreneurship and business development. However, these have been done without a project management process with a monitoring and controlling methodology.

The problem is that there is no methodology for the monitoring and controlling of the projects implemented. The organization has a standard operating procedure without a monitoring and controlling methodology and with only a limited project management template used in the implementation of projects.

It is important to have a monitoring and controlling methodology because several projects are repeated in other parts of the country without knowledge of the impact the projects have on the entrepreneurs. With the methodology presented in this paper, the impact and quality will be monitored in the project.

The general objective of this Final Graduation Project was to create a methodology to monitor and control the implementation of projects in the Small Business Development Centre Belize – a means of measuring the projects' impact and control the quality of implementation. The specific objectives were to conduct an analysis of the current project management process so as to better analyze the level of project management practice, to outline a process to manage the project according to the project management's standardized process, to create the project management templates to be used in the internal monitoring and controlling process, to create a project management methodology for the SBDCBelize to monitor and administer projects, and to add a monitoring and controlling methodology to the organization's current standard operating procedures, which presently does not have a monitoring and controlling section.

The methodology that is currently used to develop the monitoring and controlling process for the organization was observed in order to determine to what level the project management standard was followed. It was found that the organization does have some aspects of project management in the project life cycle. The

research method that was used was an analytical method. The process was analyzed to determine what aspects were missing and what can be added to the organization's standard operating procedures. Project management templates were analyzed in order to be adopted to the organization's needs. The monitoring and controlling methodology was integrated into the organization's standard operating procedure for project management. The organization's Standard Operating Procedure was used as primary information in the research.

1 INTRODUCTION

1.1 Background

The Small Business Development Centre Belize (SBDCBelize) has been implementing projects to develop small businesses since 2003 under international funding agents. However, the organization started implementing projects without having a project management structure. In 2010, the organization was restructured and the post of a Project Officer was create to administer and monitor all projects in the organization. That same year the organization was in the phase of networking with three major funding agents to start new projects. At that time, only one officer was assigned to the unit along with a manager who was in charge of the organization's entire administration.

In 2014, the organization restructured again and the SBDCBelize began serving the small business and entrepreneurship community with its aim dedicated to the development of entrepreneurs in the country and building the economy. Since then, more and more entrepreneurship projects have been implemented in the country. However, the organization does not have in place a project management process with a monitoring and controlling methodology.

With a monitoring and controlling methodology, the organization will have a better picture of the impact each project is having on the entrepreneurs. It is proposed that the organization adopt in its standard operating procedure a monitoring and controlling methodology and create a project management template to be used in the implementation of projects.

Statement of the problem

There is no methodology for the monitoring and controlling of projects implemented in the country by SBDCBelize. Therefore, the projects to support MSMEs are replicated without knowledge of whether there is an impact on the growth of the MSMEs and the economic development of the country. There is also no control of the quality of the projects that are implemented in the country for the MSMEs.

1.2 Purpose

Currently, the Small Business Development Centre Belize implements an estimated 6 projects per year in entreprenurship development without having a monitoring and controlling methodology. There is a need to have a structured methodology to better measure the impact of the projects on the entrepreneurs and the country's economy. The SBDCBelize needs to implement a methodology that allows it to measure the impact of each project and control its quality.

This study will structure a methodology for the Small Business Development Centre Belize to monitor and control its projects; this will enable the center to record best practices, rely on established templates, meaure impact, and control quality.

1.3 General objective

The general objective of this project is to create a methodology to monitor and control the implmentation of projects in the Small Business Development Centre Belize (SBDCBelize), to enable the center to measure the impact and sustainability of its small business and entreprenurship development projects and control quality.

1.4 Specific objectives

- 1. To conduct an analysis of the current project management process so as to better analyze the level of project management practice.
- 2. To outline a process to manage projects in accordance with the Project Management Standarized Process outlined in the PMBOK Guide, 5th Edition.
- 3. To create project management templates to be used in the projects' internal monitoring and controlling processes.

- 4. To create a project management methodology for the SBDCBelize to monitor and administer projects.
- 5. To add a monitoring and controlling methodology to the organization's current standard operating procedure since the current procedure does not have a mointoring and controlling section.

2 THEORETICAL FRAMEWORK

2.1 Company/Enterprise framework

2.1.1 Company/Enterprise background

The Government, with the goal of promoting economic development in Belize through investment promotion and to facilitate their business processes, established Trade and Investment Promotion Service (TIPS) in 1997as an autonomous institution governed by an act and board of directors. TIPS was renamed the Belize Trade and Investment Development Service (BELTRAIDE) as a public-private agency which focuses on three strategic areas: investment promotion and trade development, facilitation of local business and development of MSEs, and research and technical support to private sector agencies and other business support organizations.

In 2000, the act that governed the organization was revised and a new mandate was added to the organization to implement multilateral and bilateral loan-assisted projects to develop small and medium enterprises (Belize Trade and Investment Development Act, Rev. 2000).

The organization established a SME development unit and in 2003 started implementing projects aimed at developing small business in Belize. However, the unit started implementing projects without having a project management structure. The technical person was the one who implemented and monitored the project. In

2010, the organization was restructured to include a project officer to administer and monitor all projects carried out by the organization (BELTRAIDE, 2012).

In 2012, the Government endorsed the MSME policy and strategy, which showed that MSMEs were deemed important in the GDP of the country. The promotion of the MSMEs would contribute to the growth to the economy, generate employment, and improve the quality and range of goods and services available in the market. Part of the strategy was to establish a Small Business Development Centre that would be dedicated to the promotion and development of MSMEs in Belize. In late 2012, the Small Business Development Centre was founded as part of the organization, with the mandate to promote and develop entrepreneurs and MSMEs in the country (Seepersaud, 2012). With that, more projects came to the SBDCBelize with the aim of developing the MSME economic sector.

2.1.2 Mission and vision statements

Mission:

To create a monitoring and controlling methodology to measure the economic prosperity through the entrepreneurial and business development projects implemented by the Small Business Development Centre Belize

Vision:

That the Small Business Development Centre Belize implement the monitoring and controlling methodology of the projects

2.1.3 Organizational structure

The organizational chart below only reflects the structure for the Small Business Development Centre Belize (SBDCBelize) and the project's sub-unit. Both the manager of the SBDCBelize and the project's sub-unit report directly to the general

manager. The general manager is the one who oversees and makes the decisions of all projects in the organization.

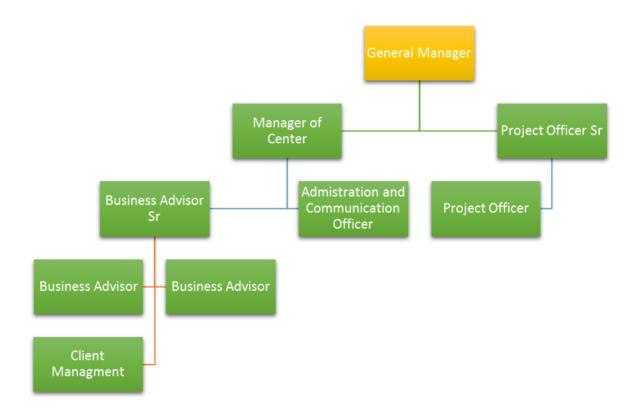


Figure 1: Organizational Structure-SBDCBelize (Source: BELTRAIDE, 2012)

2.1.4 Products Offered

The Small Business Development Centre Belize offers entrepreneurs one-on-one customized business advising based on their specific needs, as well as technical assistance, capacity building, and cooperation to foster entrepreneurship in the country. Below are more details on the services offered.

one on one Business Advising

- Needs based
- Business Plan Development
- Financial Advise
- Financing Options
- Loan Application Assistance
- Marketing & Sales

Capacity Building

- Entrepreneurial Development
- Business Plan
- Marketing and Sales
- Basic Bookkepping
- Establish a Business
- Accounting
- Costing and Pricing

Cooperation

- Partnership with other organizations to implement projects
- Cooperation
 Agreement with financing institutions
- Training Agreements

Figure 2: Service Offered (Source: BELTRAIDE, 2012)

2.2 Project Management concepts

2.2.1 Project

A project is a temporary activity that is implemented to create a unique product, service or result. The project has a well-defined start and end date with a specific scope. The project ends when it reaches its objective or when its objective will not or cannot be achieved or there is no longer a need for the project. It can also end if the client wishes to terminate the project. Temporary does not necessarily mean that the execution period of the project is short, and it usually does not apply to the outcome of the project. A project is generally an ongoing work with a repetitive process that follows an organization's procedures. A project can involve a single individual or organizational unit or multiple organizational units (PMI, 2013, p. 3).

A project in an organization is a temporary activity that will assist the organization to conduct its mandate. The project has a defined scope and start and end dates. The SBDCBelize projects are sponsored by international funding agents or through partnership with another national organization. In the SBDCBelize, the projects aim towards the development of the MSMEs in Belize. The organization executes an estimated six (6) projects per year. Below are some common characteristics of the projects executed by the institution.



Figure 3: Project Characteristics (Source: BELTRAIDE, 2012)

2.2.2 Project Management

Project management involves applying knowledge, skills, tools, and techniques in the execution of a project to meet the project's requirements. It has five (5) process groups that need to be applied and integrated to accomplish an appropriate project management. In project management, the specific characteristics and circumstances of the project affect the constraints on which the team needs to focus. The relationship between the process groups is such that if one factor changes, another factor is affected. As PMBOK Guide 5th ed. illustrates, if the schedule is changed to a shorter time, more than likely the budget will need to be increased to add additional resources to complete the project in less time.

Changing the project requirement or objective may cause additional risks; therefore, the project team needs to assess the situation, balance the demand, and maintain proactive communication with stakeholders in order to have a successful project (PMI, 2013, p. 5-6).

As shown in PMBOK Guide 5th ed., managing a project includes:

- Identifying requirements
- Addressing the needs, concerns, and expectations of the stakeholders in the planning and executing phase
- Maintaining communication among stakeholders that are active, effective and collaborative
- Managing stakeholders to meet project requirements and creating project deliverables
- Balancing project constraints that include scope, quality, schedule, budget, resources and risks (PMI, 2013, p. 6).

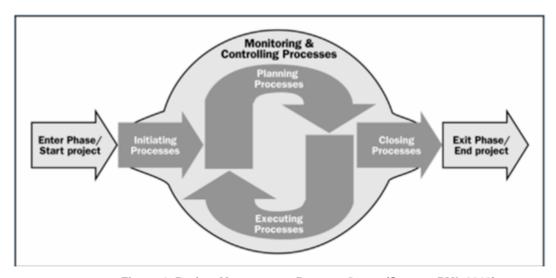


Figure 4: Project Management Process Group (Source: PMI, 2013)

Project management is applied at SBDCBelize but without conscious, deliberate practice. Through the project life, knowledge, skills, tools and techniques are used

to meet the project requirement and objective, but there is no set structure in managing projects in the organization. Depending on the kind of project, stakeholders may be involved in the planning and execution of the project. The scope, budget and schedule are important constraints in the life of a project at the SBDCBelize.

2.2.3 Project Life Cycle

A project life cycle involves the phases that the project passes through from its initiation to its closure. According the PMBOK Guide 5th ed., the life cycle can be documented within a methodology and can be determined by the unique aspects of the organization. The project will have a start and end date but the deliverables and activities that take place in the implementation will change according to the project. The project life cycle is the basic framework for managing the project, regardless of the type of project (PMI, 2013, p. 38).



Figure 5: Project Life Cycle (Source: PMI, 2013)

Below is the project cycle that an organization should follow:

1. Initiation Phase:

- A. Opportunity identification
- B. Project charters (Prepared by Technical Units)
- C. Match objective of project charters with funding agents/donors (Projects Unit)
- D. Prepare project proposal and cost estimate (prepared by Technical Unit)
- E. Obtain formal approval to proceed with project (Divisional General Manager)

2. Planning Phase:

- A. Review funding agent's requirements (Projects Unit)
- B. Contract or agreement preparation with funding agents (Projects Unit)
- C. Work breakdown structure (WBS) preparation (Projects Unit along with Technical Unit)
- D. Project plan preparation (Projects Unit)

3. Executing Phase:

- A. Project tracking and control preparation
- B. Procurement preparation (if necessary)
- C. Contract or agreement preparation with tenders (if necessary)
- D. Execution of project (by Technical Unit)

4. Controlling and Monitoring:

- A. Project tracking and control of deadlines
- B. Financial reports (Keep track of budget)
- C. Contractor or agreement administration

5. Close-Out Project:

- A. Project completion report
- B. Financial report that includes expenses for funding agents

The SBDCBelize has a project life cycle in its standard operating system but most of the time is not followed. The organization implements several regional projects whose initial and planning phases are done at regional levels with minoring involvement of SBDCBelize. At the execution phase, since it is a regional project, it is hard to remain on schedule due to delays caused by funding agents. There is no structure for monitoring and controlling projects.

2.2.4 Project Management Processes

The PMBOK Guide, 5th Edition states that a process is a set of consistent actions and activities conducted to create a result. Each process has its inputs, tools, and techniques that must be applied to get the output. For every process, the project manager must take into account organizational process assets and enterprise environmental factors. The project management process is implemented with stakeholder interactions, which ensure effective flow of the project life cycle. The project management process defines the tools and techniques involved in applying skills and knowledge.

The project management process involves good practices that apply globally across the industries. PMBOK Guide 5th ed. found that the process enhances the chances for a successful project. For each project, the project team will determine the project management process input and output that are applicable and the appropriate degree of thoroughness for each process. The project management process has five categories that are known as the process groups or project management process groups (PMI, 2013, p. 47).

- Initiating Process Group: The processes performed to define a new project or new phase of an existing project. It is the process to obtain authorization to begin a project or phase
- Planning Process Group: The process required to create the scope, improve the objectives, and define the activities required to achieve the objective of the project
- Executing Process Group: Process executed to complete the project management plan to achieve the project scope
- Monitoring and Controlling Process Group: Defines what is required to track, review and regulate the progress and performance of the project, identify any changes required, and initiate the changes
- Closing Process Groups: The final process to finalize all activities and formally close the project



Figure 6: Project Management Process Groups (Source: Roseke, 2012)

The Small Business Development Centre Belize has been executing projects that are similar throughout the years but there is no consistency in the actions and activities. There is not a structured process or any organizational process assets,

nor are there lessons learned or a knowledge base to use as an input when planning a new project. The organization needs to identify the techniques and tools to be used in each process in order to get the intended output. Some of the tools are being used in the project life cycle of the organization such as the project charter and project status report; however, a proper structure is needed for the execution of projects.

Roseke (2016) found in his research that during each process group, several documents are generated. The chart 1 below defines the documentation generated by each process group.

Chart 1: Process Groups-Documents (Source: Roseke, 2013)

Process Group	Documentation
Initiating	Project Charter
Planning	Project Management
	Plan
Execution	Project Status
	Reports
	Stakeholder
	Communication
	Change Logs
Controlling	Variance Reports
	Change Logs
Closing	Project Closure
	Report

2.2.5 Project management knowledge areas

Knowledge areas are interdependent with the process groups; they are the technical subject of the project management and they bring the project to life. PMBOK 5th ed. defines how it integrates with each process group (PMI, 2013, p. 64).

Chart 2: Project Management Process Groups and Knowledge Area Mapping (Source: PMI, 2013)

Knowledge		Project Ma	nagement Pro	ocess Group	
Area	Initiating	Planning	Executing	Monitoring&	Closing
	Process	Process	Process	Controlling	Process
	Group	Group	Group	Process	Group
				Group	
Project	Develop	Develop	Direct and	-Monitor and	Close
Integration	project	project	manage	control project	project or
Management	charter	manageme	project work	work.	phase
		nt plan		-Perform	
				integrated	
				change control	
Project Scope		-Plan		Validate scope	
Management		scope		control scope	
		manageme			
		nt			
		-Collect			
		require			
		ment			
		-Define			
		scope			
		-Create			
		WBS			

Project Time	-Plan		-Control
Management	schedule		schedule
Wallagement	manageme		Solidans
	nt		
	-Define		
	activities		
	-Sequence		
	activities		
	-Estimate		
	activity		
	resources		
	-Estimate		
	activity		
	durations		
	-Develop		
	schedule		
Project Cost	-Plan cost		Control costs
Management	manageme		
	nt		
	-Estimate		
	costs		
	-Determine		
	budget		
Project	Plan	Perform	Control quality
Quality	quality	quality	
Management	manageme	assurance	
	nt		
Project	Plan	-Acquire	
Human	human	project team	
Resource	resource	-Develop	
Management	manageme	project team	
	nt	-Manage	
		project	
		Team	
Project	Plan	Manage	Control
Communicati	communica	communicati	communicatio
on	tions	on	ns
Management	manageme		
Management	nt		
Project Risk	-Plan Risk		Control risks
Management	manageme		
	nt		
	l	<u> </u>	

Project Procurement Management		-Identify risks -Perform qualitati ve risk analysis -Plan risk response Plan procure ment manageme nt	Conduct procurement	Control procurement	Close procurem ent
Project	Identify	Plan	Manage	Control	
Stakeholder	stakehold	stakeholde	stake	stakeholder	
Management	ers	rs manageme nt	holder engagement	engagement	

2.2.6 Monitor and control project work

This is the process of tracking, reviewing and reporting progress to meet the objective defined. This process allows stakeholders to understand the status of the project, steps taken, the budget, and the schedule and scope forecasts.

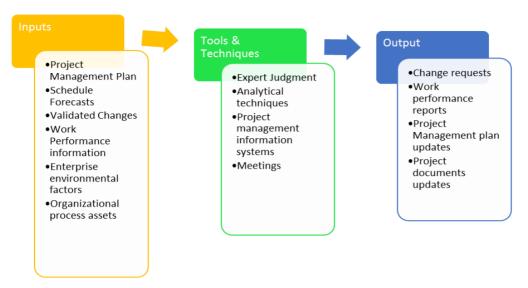


Figure 7: Monitor and Control Project Work: Inputs, Tools & Techniques and Outputs (Source: PMI, 2013)

Monitoring is performed throughout the project. It includes collecting, measuring and distributing performance information and assessing measurements to effect process improvements. It gives the project team insights into the performance of the project and identify any areas that require change or special attention (PMI., 2013, p. 86).

The SBDCBelize should monitor throughout the project management processing order to make sure the project is meeting its scope, schedule and budget.

2.2.7 Controlling

Controlling involves determining corrective or preventive actions and following up on plans to determine where the actions resolve the issue. It is comparing actual project performance with the project management plan. Performing control helps identify new risks and analyze whether appropriate risk response is planned and executed (PMI, 2013, p.57).

Controlling is important in the life of a project as one can correct or prevent issues in the project. Comparing the performance will help in determining if there are risks in the project and analyze how to respond.

3 METHODOLOGICAL FRAMEWORK

3.1 Information sources

An information source, according to VirginiaTech (2016), is any system that contains information. There are different types of information sources such as blogs, articles, media, web pages, books, and others. The type of information one uses will depend on one's need and what one is trying to find or answer. Below is a table with types of information sources and their uses.

Chart 3: Types of information Sources (Source: Virginia Tech, 2016)

Туре	Information	Use	Example
Magazine	A collection of	To find	 National
	articles and images	information or	Geographic
	about different	opinions about	Sports
	topics of interest and	culture.	Illustrated
	current events.	To find up-to-	
	Usually written by	date information	
	journalists or	about events.	
	scholars.	To find general	
		articles for	
		people who are	
		not specialists of	
		the subject.	
Academic	A collection of	When doing	• Journal of
Journal	articles usually	scholarly	Communication
	written by scholars	research.	The Historian

in an academic or To find out what field. has been studied professional An editorial board in your topic. reviews articles to To find decide whether they bibliographies that point to other should be accepted. relevant Articles in journals research. can cover very specific topics or fields narrow of research. **Database** A database contains When you want • Academic citations of articles to find articles on Search in topic magazines, your Complete journals, and magazines, newspapers. It may journals or also contain newspapers. citations of podcasts. blogs, videos and other media types. Some databases contain abstracts or brief summaries of the articles, while other databases contain full-text complete, articles.

Book	articles about	information about international, national and local events. When looking for lot of information on a topic. To put your topic in context with other important issues. To find summaries of	Times Local newspapers Smith, J. T. Roman Villas: A Study in
Website	The Web allows you to access most types of information on the Internet through a browser. One of the main features of the Web is the ability to quickly link to other related information. The Web contains information beyond plain text, including	To find information about companies. To find both expert and	

sounds, images, and
video. The
important thing to do
when using
information on the
Internet is to know
how to evaluate it.

The sources of information I use for this Final Project are books and websites. The books and the websites selected adequately cover the topic of Project Management, and the information is sufficiently accurate for the research.

3.2 Primary sources

Primary sources allow direct or firsthand information. They allow researchers to get as close to original ideas and empirical research as possible. They can include creative works, firsthand knowledge and the publication of the results of experimental observation or research (Virginia Tech, 2016).

The primary source used for this Final Graduation Project is A Guide to the Project Management Body of Knowledge, 5th Edition, 2013; the Belize Trade and Investment Development Act 2000; the BELTRAIDE website; and the Belize MSME Policy and Strategy.

3.3 Secondary sources

Secondary sources analyze, review or summarize primary resources. Even if the resources present facts or descriptions about events, they are classified as secondary resources unless the information is based on direct participation or observation (Virginia Tech, 2016). The secondary source used in this Final

Graduation Project are articles from the Project Engineer website and from Program and Thinking Tools.

Chart 4: Information Sources (Source: PMI, 2013)

Objectives	Information source	es
	Primary	Secondary
To conduct an analysis	PMBOK Guide	None
of the current project	5th Edition:	
management process to	Observation of	
better analyze the level	the project	
of project management	administration	
practice		
To outline a process to	PMBOK Guide	Project Engineer
manage the projects	5 th Edition	
according to the Project		
Management Standard		
of the PMI.		
To create the project	PMBOK Guide	PMI.org templates
management templates	5th Edition	Program and Thinking Tools
to be used in the project		
monitoring and		
controlling process		
To create a project	PMBOK Guide	Standard Operation Procedure of
management	5th Edition	the organization
methodology for the		
SBDCBelize to monitor		
and administer projects		
To add a monitoring and	PMBOK Guide	Standard Operation Procedure of
control methodology	5th Edition	the organization
section to the		

organization's current	
standard operating	
procedure as it does not	
presently include a	
monitoring and	
controlling section	

3.4 Research methods

Research Methodology is a process used to collect information for the purpose of making a decision or testing theories. It includes publication research, interviews, surveys and other techniques that can include present and historical information (Business Dictionary, 2016). There are different research methods that can be used such as analytical, qualitative and quantitative methods.

3.4.1 Analytical method

The analytical method is used to solve any type of problem; it involves critical thinking skills and the evaluation of facts and information. The researcher uses the analytical method to find critical details, to add new ideas to the material being produced, or to find supporting evidence for a current theory to make it more reliable. It is conducted in several ways such as literary research, public opinions, scientific trials and meta-analysis (Reference, 2016).

3.4.2 Quantitative research method

This research method uses sampling techniques and the result may be expressed numerically, enabling the researcher to estimate future events or quantities. An example is research done through consumer surveys (Business Dictionary, 2016).

The Reference (2016) defines this method as a test that is done through gathering data that can be measured with numbers and analyzed with statistical techniques.

3.4.3 Qualitative research method

On the other hand, qualitative researchers examine occurrences from a more holistic framework in an attempt to understand an issue from a variety of standpoints (Reference, 2016).

3.4.4 Collaborative research method

This research method brings together participants with different perspectives on the research topic. An example is a focus group formed so that all participants can contribute their perspectives on a specific topic (Reference, 2016).

Chart 5: Research methods (Source: Reference, 2016)

Objectives	Research methods			
	Analytical	Qualitative	Quantitative	Collaborative
	Research	Research	Research	Research
	Method	Method	Method	Method
To conduct an	To analyze the	Observation of	Not	Not
analysis of the	project	the work that is	applicable	applicable
current project	management	done to see		
management	process in the	the level of		
process to better	organization	project		
analyze the level of		management		
project				
management				
practice				

To outline a	Analyze the	Examine the	
process to manage	project	standard	
the project	management's	management	
according to the	standardized	process and	
project	process	see what the	
management's		organization	
standardized		already has	
process			
To create the	Analyze the	Look at the	
project	existing	holistic	
management	templates	framework that	
templates to be	from PMI and	the	
used in the project	adapt these to	organization	
monitoring and	the	already has	
controlling	organization	such as	
process.		templates	
To create a project	Analyze the	Examine other	
management	standard	methodologies	
methodology for	methodology	used by other	
the SBDCBelize to	in the PMBOK	organizations.	
monitor and	to see what		
administer projects	applies.		
To add a	Use this	Observe what	
monitoring and	method of	is the best	
controlling	research to	method of	
methodology	define the	implementation	
section to the	methodology		
organization's	that will be		
current standard	used		
operating			

procedure as it		
does not presently		
include a		
monitoring and		
controlling section		

3.5 Tools

A tool is defined as an item or implement used for a specific purpose. There are two types of tools: physical objects such as hammers or technical objects such as software programs (Business Dictionary, 2016). In project management, there are different tools that are used throughout the project life cycle. The tools are the trick of the trade in project management. Some of the tools used for this Final Graduation Project are PM Projects, Project Charter, Work Breakdown Structure, and Hierarchical Chart.

Chart 6: Tools (Source PMI, 2013)

Objectives	Tools
To conduct an analysis of the current	Expert judgment
project management process to better	Facilitation technique
analyze the level of project	3. Meetings
management practice	
To outline a process to manage the	Expert judgment
project according to the project	2. Inspections
management's standardized process	3. Meetings
	4. Facilitation technique
To create the project management	Expert judgment
templates to be used in the project's	2. Analytical techniques
monitoring and controlling process	3. Document analysis

	4. Benchmarking
	5. Context diagrams
	6. Templates in PMI
To create a project management	Document analysis
methodology for the SBDCBelize to	2. Expert judgement
monitor and administer its projects	3. Benchmarking
	4. Analytical technique
To add a monitoring and controlling	Expert judgment
methodology section to the	2. Document analysis
organization's current standard	3. Benchmarking
operating procedure as it does not	
currently include a monitoring and	
controlling section	

3.6 Assumptions and constraints

An assumption is a factor in the planning process that is considered true, real or certain without having proof. Assumptions are events that we expect to occur through the project life cycle. On the other hand, a constraint is a limiting factor that affects the execution of a project or process. Constraints in the project's life cycle are restrictions that are found throughout; it can be by stakeholders, the environment, the government, and others (PMI, 2013, p. 529,533).

It is assumed that the information is available for the FGP and that the organization will follow the methodology presented in this Project. It also assumed that the organization will implement the methodology in its procedures.

One constraint is the challenge of staying on schedule according to the University deadlines. Another constraint is difficulty accessing the organization's confidential information.

Chart 7: Assumptions and constraints (Source: PMI, 2013)

project management practice standard operating process for the project unit covers each aspect of project management so it can be analyzed To outline a process to manage the project according to the project management's standardized process to the project management's standardized process To create the project management templates to be unit covers that has the project management standardized process according to the project management standard is not the project management standards To create the project management templates to be used in the project's monitoring and controlling To create a project management methodology for the used in the evisiting open to sharing its current standard operating system that has the project management process The project management standardized process The project management standard is not available To create a project management methodology for the used in the evisiting open to sharing its current standard operating system that has the project management process The project management process The project management operating system that has the project management will agree with the project management standard is not available To create a project management methodology for the unit will use the templates are not downloadable and available To create a project management methodology for the unit will use the templates available	Objectives	Assumptions	Constraints
to the project management's standardized process team will agree with the project management according to the project management Standards To create the project management templates to be used in the project's monitoring and controlling To create a project management methodology for the templates are not the templates. To create a project management methodology for the templates. To create a project management methodology for the templates. To create a project management methodology for the templates. That existing the project management methodology for the templates. That existing the project management methodology for the templates. That existing the project management methodology for the templates.	management process to better analyze the level of	current standard operating process for the project unit covers each aspect of project management so it can be	being open to sharing its current standard operating system that has the project management
used in the project's monitoring and controlling Project Subtemplates are not downloadable and the templates To create a project management methodology for the That existing The organization		team will agree with the process according to the project management	management standard is not
Topopolize to monitor and administer its projects - Infethodology Califor Cleate a	used in the project's monitoring and controlling	Project Sub- Unit will use the templates	templates are not downloadable and available

Objectives	Assumptions	Constraints
To add a monitoring and controlling methodology	modified for the organization	controlling methodology that can easily be implemented in its current standard operating system
section to the organization's current standard operating procedure as it does not currently include a monitoring and controlling section	organization will adopt the methodology in the standard operating procedure	The organization has a restriction policy for changing its standard operating procedure

3.7 Deliverables

According to the PMI (2013), a deliverable is any unique product, result, or capability to perform a service that is required to complete a project. It can be a tangible or intangible part of the process, and it is often a specific function of the project (p. 537). For example, in a project to upgrade a firm's technology, a deliverable will be the new computers (Investopedia LLc, 2016). Some of the deliverables in the FGP were a project charter, WBS, schedules, and different sections of the FGP.

Chart 8: Deliverables (Source PMI, 2016)

Objectives	Deliverables
To conduct on analysis of the compart	4. Depart on the government preject
To conduct an analysis of the current	Report on the current project
project management process to better	management process compared
analyze the level of project	to PM practice
management practice.	
To outline a process to manage the	1. Define a process according to
project according to the project	the PM standards
management's standardized process.	
To create the project management	Finalize templates to be used in
templates to be used in the project's	the project management
monitoring and control process	process
To create a project management	1. Create the methodology to be
methodology for the SBDCBelize to	used to monitor and administer
monitor and administer its projects	projects
	2. Benchmark methodology with
	the project management's
	standard methodology
To add a monitoring and controlling	Revise standard operating
methodology section to the	procedure according to the new
organization's current standard	methodology.
operating procedure as it does not	
currently include a monitoring and	
controlling section	

4 RESULTS

4.1 Scope

This project entails creating a methodology for internal monitoring and controlling of projects which will be used to administer, monitor and evaluate SBDCBelize's projects – to measure the projects' impact on the MSMEs and the ratio of success of the projects. The overall goal of this project is to contribute to the quality of funded projects, alignment, harmonization and accountability for results achieved.

This document is intended to help the organization's Projects Unit:

- Contribute to the implementation of projects in keeping with the project management process, according to the accredited Project Management Standard in the Annex A1 of the PMBOK Guide 5th Edition (2013, p. 418).
- Contribute to the creation of the organization's templates for project management processes, specifically the monitoring and controlling process, to enable the organization to track, review and observe the progress and performance of its project. According to the PMBOK Guide 5th Edition (2013, p. 450), the benefit of a monitoring and controlling process group is that the performance is measured and analyzed regularly, and the organization is able to identify variances for the project management plan.
- Create an internal monitoring and controlling methodology to make the
 organization better equipped to undertake effective and useful reporting on
 project performance in order to be more proactive to controlling changes and be
 able to recommend corrective or preventive actions.

The project scope management will be the responsibility of the project manager. The scope of the project is defined by the scope statement's Work Breakdown Structure and the WBS Dictionary. The project manager plays a key role in managing the scope of the project. The project manager should be aware of her or his responsibilities in order to ensure that the work is performed within the established scope and schedule throughout the project life cycle.

The scope of this SBDCBelize project was defined through the requirements collection process. First, an analysis was performed to assess SBDCBelize's current project management process based on the project unit feedback and observation. After this was completed, the requirements documentation was developed to outline what the methodology should accomplish. The expert judgement provided the most effective ways to meet the requirements of providing a monitoring and controlling methodology that SBDCBelize can use to achieve an effective internal, administration, monitoring and evaluation methodology.

4.2 Requirements

The monitoring and controlling methodology for SBDCBelize has been approved to meet the need for the organization's Projects Unit. In order to meet this need there are requirements that must be achieved as part of the successful execution of this project. The following requirements have been identified for the project:

- 1. Project management process according to the standards of the PMBOK Guide 5th Edition (2013).
- 2. Templates to be used in the monitoring and controlling methodology
- 3. Internal monitoring and controlling methodology for SBDCBelize projects
- 4. Revised standard operating procedures of the organization

4.3 Project Scope Statement

Monitoring and controlling methodology for SBDCBelize includes defining, creating and implementing a methodology for internal monitoring and controlling of SBDCBelize projects, to measure the impact on the MSMEs and ratio of the project success. The deliverables for the project are a revised standard operating procedure with a project management process, including monitoring and controlling methodology and templates for the internal monitoring and controlling. This Final Project will be accepted once the SBDCBelize's Standard Operating Procedure is revised; accompanying this will be the project management process that includes

monitoring and controlling methodology and templates, which are created to ensure consistency in project administration. This project does not include an accompanying project unit in executing a project, following the revised standard operating procedures and templates. The project should not exceed 8 weeks in duration. An assumption for this Final Project is that support will be provided by the SBDCBelize project unit as well as the tutor, and that the required resources are available for a successful completion and execution according to schedule.

4.5 Work Breakdown Structure

The work required to complete this project will be subdivided into individual work packages not to exceeding the timeframe. This will allow the project manager to manage the scope more effectively as the work progresses to the project's completion. The project is broken down into three phases: analysis phase, design phase, and implementation phase. The phases are subdivided into work packages that are required to complete the project.

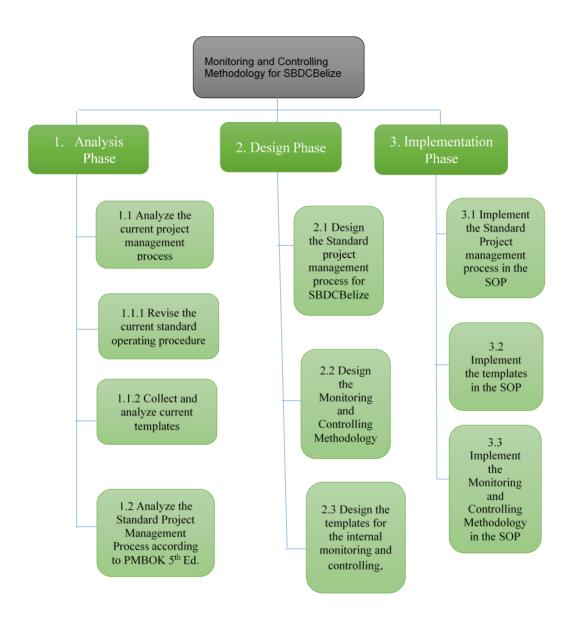


Figure 8: WBS: Monitoring and Controlling Methodology for SBDCBelize(Source: PMI, 2013)

4.6 WB Dictionary

The WBS Dictionary includes a detailed description of work for each activity and the deliverables. The WBS Dictionary is used to define the statement of work for each WBS element.

Chart 9: WBS Dictionary: Monitoring and Controlling Methodology for SBDCBelize

Name	Description of work
1. Analysis Phase	First step is to carefully
	analyze current procedures to
	better understand the level of
	project management
1.1 Analyze the current	Analysis here looks at the
project management process	current process that is being
	followed by the project unit to
	execute projects, what is
	missing of the project
	management standard, and a
	comparison of the entire
	project management process.
1.1.1 Revise the current	In this phase the current
standard operating procedure	organizational procedure is
	revised as part of the analysis
	of the project management
	process.
1.1.2 Collect and analyze	Collect current templates that
current templates	the organization is using and
	analyze its efficiency in
	project management
1.2 Analyze the Standard	Analyze and compare the
Project Management Process	project standard management
	process with the
	organization's current process

2. Design Phase	In this phase the template and
	the methodology will be
	designed.
2.1 Design the standard	After the comparison, the
project management process	project management process
for SBDCBelize.	for SBDCBelize will be
	designed based on the
	organization's needs.
2.2 Design the monitoring and	Design the methodology that
controlling methodology	will be used for the monitoring
	and controlling of the
	SBDCBelize Projects
2.3 Design the templates for	Templates will be designed to
the internal monitoring and	be used in the monitoring and
controlling	controlling methodology.
3. Implementation Phase	In this phase the results of
	element 2 will be
	implemented.
3.1 Implement the standard	The result of element 2.1 will
project management process	be implemented in the
in the SOP	standard operating procedure
	of SBDCBelize.
3.2 Implement the templates	The results of element 2.2 will
in the SOP	be added to the standard
	operating procedure as an
	index. The project unit will be
	implementing their use in the
	management of projects.

3.3 Implement the monitoring	The methodology for
and controlling methodology	monitoring and controlling will
in the SOP	be implemented in the
	standard operating procedure

4.7 Verifying Scope

As the project progresses, the Project Manager is responsible to verify the project deliverables against the scope as it is defined in the scope statement, WBS, and WBS Dictionary. When the project manager verifies that the scope meets the requirements, the deliverable will be accepted. The project manager is responsible to ensure that the project work remains within the scope of the project and consistent throughout the project life cycle.

4.8 Scope Control

The Project manager is the one who will control the scope of the project. The WBS Dictionary will be used as the statement of work for the WBS elements. Only the work described in the WBS Dictionary will be performed to generate the deliverables for the WBS elements. The progress of the project is measured through the project scope to ensure that the project is within the scope.

4.9 Acceptance

The role of the acceptance criteria for the project is to ensure vetting and successful completion of the project. In order to achieve successful criteria, one must ensure that most of the acceptance criteria are met:

- Meet the deliverables of the project within schedule
- Improve SBDCBelize's project management process
- Create effective project management templates

4.10 Analysis of the Current Project Management Process

The SBDCBelize Project nit has a standard operating procedure that describes the life cycle of a project. After the analysis was conducted, it was concluded that the projects do not follow the stipulated life cycle in the standard operating procedure.

SBDCBelize collaborates with different organizations to conduct projects nationally or implement projects that are done regionally. If it a regional project, decisions are made at the board level and the project concepts are developed by other organizations to seek funds for the region. Sometimes the SBDCBelize will develop project charters to seek funding agents in order to implement a project. SBDCBelize has implemented projects from different funding agents but these have similarities in their project objectives. From the beginning of a project, the projects unit engages with the funding agent to implement the project until its conclusion. Progress reports and financial expenses have to be submitted to the funding agents. After a project is approved, the following are some of the procedures to be followed if a consultant is required:

- 1. Draft Term of Reference for consultant
- 2. Draft procurement notice for consultant
- 3. Disseminate procurement notice
- 4. Create an evaluation committee to review applications
- 5. Selection process by committee
- 6. First initial meeting with the consultant who is awarded the consultancy to negotiate the level of effort
- 7. Draft contract for consultant
- 8. Get approval of contract by funding agent or General Manager
- 9. Both parties sign contract
- 10. Start contract
- 11.Start project
- 12. Monitor project according to contract and project documents
- 13. Project Unit makes sure deliverables are completed

- 14. Do financial report according to funding agents' templates
- 15. Submit financial report approved by General Manager

The current standard operating procedure of SBDCBelize has a project life cycle that does not follow the Project Management Standard. The current stated life cycle when executing projects at SBDCBelize is shared below:

Initiation Phase:

- Opportunity Identification
- Creation ofroject charters (Prepared by Technical Units)
- Match objective of project charters with funding agents/donors (Projects Unit)
- Prepare project proposal and cost estimate (Prepared by Technical Unit)
- Obtain formal approval to proceed with project (Divisional General Manager)

Planning Phase:

- Review funding agent's requirements (Projects Unit)
- Contract or agreement preparation with funding agents (Projects Unit)
- Work Breakdown Structure (WBS) preparation (Projects Unit along with Technical Unit)
- Project plan preparation (Projects Unit)

Executing Phase:

- Project tracking and control preparation
- Procurement preparation (if necessary)

- Contract or agreement preparation with tenders (if necessary)
- Execution of project (by Technical Unit)

Controlling and Monitoring:

- Project tracking and control of deadlines
- Financial Reports (Keep track of budget)
- Contractor or agreement administration

Close-Out Project:

- Project completion report
- Financial report that includes expenses for funding agents

According to the PMI, project management is the integration of project management processes. Managing normally includes identifying requirements; addressing needs, concerns and expectations of the stakeholders; setting and maintaining communication with stakeholders; and balancing competing project constraints such as scope, quality, schedule, budget, resources and risks. Each Project has specific circumstances that will influence the constraints and require effective application of the management process. (PMI, 2013 P. 417). After an analysis of the SBDCBelize project unit activities, it is concluded that project management process groups are not integrated into the management of the projects that are being executed, such as the monitoring and controlling process group. It is also concluded that other process groups can be more developed. Figure 9 below shows the integration of the Project Management Process and how it should be integrated throughout the life of a project.

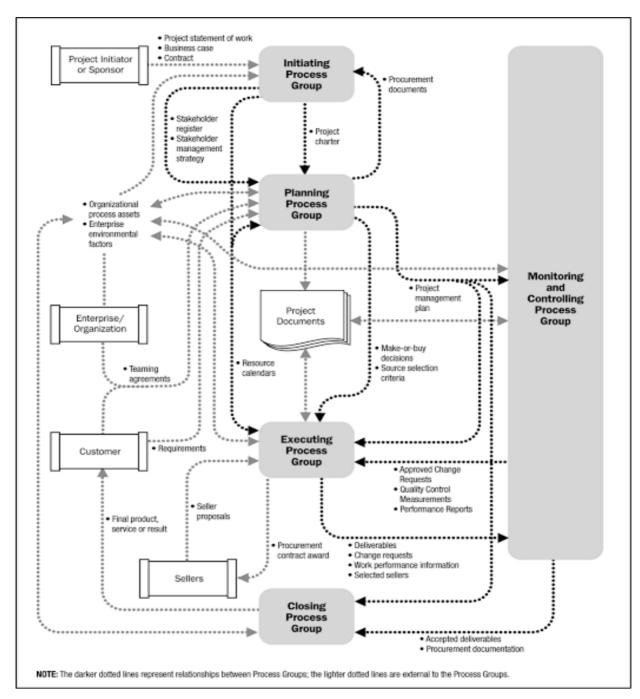


Figure 9: Project Management Process Interactions (Source: PMI, 2013)

4.11 Project Management Process According to Project Management

Standard

This section covers the project management process according to the Project Management Standards (PMBOK 5th Edition) that should be included in the organization's Standard Operating Procedure. SBDCBelize's Standard Operating Procedure needs to be revised to include the project management process addressed in this section. It is important that the organization follow the project management process to ensure the successful implementation and administration of a project.

Therefore, this chapter describes the purpose of planning, monitoring, and controlling a project and their importance for a successful project. According to PMI, 2013, the standard for project management of a project identifies and describes five project management process groups. The process groups have clear dependencies that are performed in each project, and these interact with each other. The process group is not a project phase and it is possible that all process groups are conducted in a project phase. All process groups will be repeated in each project phase or subcomponent of the project. The following is the process group according to the Project Management Standards (PMBOK 5th Edition) that should be included in the organization's Standard Operating Procedure to execute the projects (P. 417). The Standard Operating Procedure should be revised to include the process of project management.

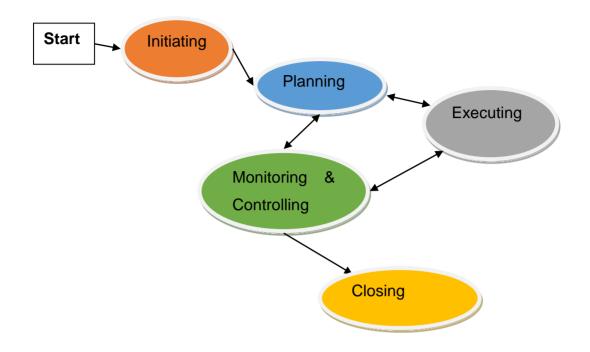


Figure 10: Relationship between 6 process (Source: PMI, 2013)

Initiating Process Group:

This includes all the processes that need to be performed before defining the new project or a new phase of the existing project in order to obtain approval or authorization to start or move to the next phase of the project. SBDCBelize usually executes regional projects for which the initial phase of defining scope and financial resources is done at the regional board level with minimum or no involvement of SBDCBelize's technical team. Projects that are initiated at SBDCBelize should be initiated by defining the scope and financial resources. Internal and external stakeholders who will influence the overall outcome of the project should be identified for both cases. According to the organizational chart, the technical unit that will execute the project will be identified at the initial phase. The project unit is the one that does the administration and monitoring of the project. The officer in charge should be identified at the initial phase. For the first phase, the project scope and resources are approved at the regional board level. SBDCBelize should initiate the process by identify internal and external stakeholders and sharing information about the approved project as it will influence

the overall outcome of the project. It is important to align the expectations of the stakeholders with the project in order to have a successful project. The SBDCBelize counterpart contribution needs to be identified as part of the initial process.

For projects that commence at SBDCBelize, the scope, financial resources and stakeholders will be identified at the project charter level. This is part of the initial process group (PMI, 2013).

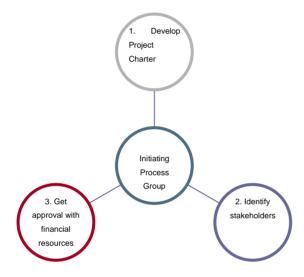


Figure 11: Project Management Process Initiating Process Group (Source: PMI, 2013)

Develop Project Charter is the process of developing the formal document authorizing the project and the project manager to apply the organizational resources to the project activities (PMI, 2013). Inputs of the technical unit are needed to develop the project charter as they identify the business case and statement of work. The project unit inputs are agreements, enterprise environmental factors, and organizational process assets. The inputs are needed to develop the project charter. The project unit will identify and match projects with funding agents/sponsors. Once the funding agent approves a project, the project

proposal and financial documents will be prepared. The General Manager gives formal approval of all documents.

All internal and external stakeholders should be identified from the beginning, even if the project has already been approved as, they can still impact the outcome of the project. The project unit will identify the stakeholders as well as analyze and document relevant information in regards to their interests, involvement, influence and potential impact on project outcomes. The project unit should have a stakeholder register for each project at its initiating process.

Planning Process Group:

The planning process group is the processes performed to determine the scope of the effort, finalize the objectives, and develop the course of action required to achieve the objectives of the project. The planning process is important in project management as it develops the project management plan and the project documents that will be used for the project life cycle. As the project is being developed, certain changes may occur that trigger a need to revisit one or more of the planning processes and maybe some of the initial processes. It is easier to get stakeholders' buy-in and commitment when the planning process group is well managed (PMI, 2013). Figure 10 below includes the project management processes according to the Project Management Standards.

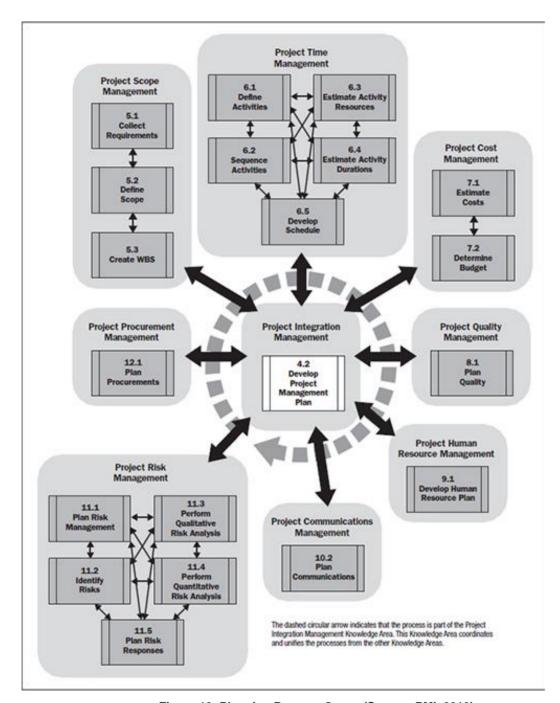


Figure 12: Planning Process Group (Source: PMI, 2013)

After a project is initiated, SBDCBelize needs to carry out the planning process. The following is the process SBDCBelize should follow, according to the Standard for Project Management (PMI, 2013).

- A. According to PMI (2013), the standard is to develop a project management plan, which is the process of defining, preparing and coordinating all plans and integrating them into one document, especially as funding agents usually have different guidelines that should be followed. All the information should be centralized for the project unit and the technical units.
- B. Plan Scope Management: Create a document that details how the project scope will be defined, validated, and controlled. It should provide guidance and direction on how the scope will be managed. The inputs are the project management plan, project charter, enterprise environmental factors, and the organizational process assets. The outputs of the process are the scope management plan and the requirements management plan (PMI, 2013).
- C. Collect Requirements: This process determines, documents, and manages stakeholder needs and requirements to meet objectives. It defines the basis for defining and managing the project scope, including product scope. The inputs for this process are the scope management plan, requirements management plan, stakeholder management plan, project charter and stakeholder register. The outputs are the requirements documentation and requirements traceability matrix (PMI, 2013).
- D. Define Scope: The process of developing a detailed description of the process. The inputs needed for this process are the scope management plan, project charter, requirements documentation, and organizational process assets. The outputs of the process are the project scope statement and project document updates (PMI, 2013).
- E. Create WBS: You subdivide the project deliverables and project work into smaller, manageable works. This process provides a structure for what has to be delivered. The inputs are the management plan, project scope statement, requirements documentation, enterprise environmental factors, and organizational process assets. Inputs are the scope baseline and project documents (PMI, 2013).

- F. Plan Schedule Management: In this process the policies, procedures, and documentation are established for the planning, developing, managing, executing and controlling of the project schedule. It defines how the project schedule will be managed throughout the project. Inputs for this process are the project management plan, project charter, enterprise environmental factors and organizational assets. The output is the schedule management plan (PMI, 2013).
- G. Define Activities: Identify and document the specific actions to be executed to produce the project deliverables. The objective of this process is to break down work packages into activities that provide a basis for estimating, scheduling, executing, monitoring and controlling the project work. The inputs are the schedule management plan, scope baseline, enterprise environment factors, and organizational process assets. Inputs are the activity list, activity attributes, and milestones list (PMI, 2013).
- H. Sequence Activities: During this process the relationship among the activities are identified and documented. It defines the logical sequence of work to obtain efficiency. The inputs needed for this process are the schedule management plan, activity list, activity attributes, milestone list, project scope statement, enterprise environment factors, and organizational process assets. Outputs are the project schedule, network diagrams and project document updates (PMI, 2013).
- I. Estimate Activity Resources: Types and quantities of materials, human resources or supplies are estimated. This process allows for accurate estimates of cost and duration. The outputs are the schedule management plan, activity list, activity attributes, resources calendars, risk register, activity cost estimates, enterprise environmental factors and organizational process assets. The outputs are the activity resources requirements, resources breakdown structure and project documents updates (PMI, 2013).
- J. Estimate Activity Durations: The number of work periods needed to complete each activity is estimated along with resources. It provides an

estimate of the amount of time need to complete each activity. Inputs needed are the schedule management plan, activity list, activity attributes, activity resources requirements, resources calendars, project scope statement, risk register, resources breakdown structure, enterprise environmental factors, and organizational process assets. Inputs are the activity duration estimates, and project documents updates (PMI, 2013).

- K. Develop Schedule: The process of creating a schedule by analyzing activity sequences, durations, resource requirements and schedule constraints. It involves generating a schedule with planned dates for completing project activities. The inputs are the schedule management plan, activity list, activity attributes, project schedule network diagrams, activity resources requirements, resources calendars, activity duration estimates, project scope statement, risk register, project staff assignments, resources breakdown structure, enterprise environmental factors, and organizational process assets. Inputs are the schedule baselines, project schedule, schedule data, project calendars, project management plan updates, and project documents updates (PMI, 2013).
- L. Plan Cost Management establishes the policies, procedures, and documentations for planning, managing, expending and controlling project costs. This process provides guidance and direction on how the project costs will be managed throughout the project (PMI, 2013).
- M. Estimate Costs: Develop an approximation of the monetary resources needed to execute the project. This process determines the amount of cost required to complete the project work. The inputs are the cost management plan, human resources management plan, scope baseline, project schedule, risk register, enterprise environmental factors, and organizational process assets. Outputs are the activity costs estimates, basis of estimates and project documents updates (PMI, 2013).
- N. Determine Budget: Accumulating the estimated costs of individual activities to establish an authorized cost baseline that can be used to monitor and

- control project performance. Inputs needed are the cost management plan, scope baseline, activity cost estimates, basis of estimates, project schedule, resources calendars, risk register, agreements and organizational process assets. Outputs are the cost baseline, project funding requirements and project documents updates (PMI, 2013).
- O. Quality Management identifies quality requirements and/or standards for the project and its deliverables and documents how the project will show compliance with relevant quality requirements. It provides guidance and directions on how quality will be managed and validated throughout the project. The inputs are the project management plan, stakeholder register, risk register, requirements documentation, enterprise environmental factors, and organizational process assets. Inputs are the quality management plan, process improvement plan, quality metrics, quality checklists and project documents updates (PMI, 2013).
- P. Plan Human Resources Management: Identifying and documenting project roles and responsibilities as well as reporting and creating management staff plan (PMI, 2013). The Projects Unit along with the General Manager should plan and document the responsibilities of the staff for the implementation of the projects.
- Q. Plan Communications Management involves developing appropriate approaches and plans for project communications based on stakeholders' needs and requirements (PMI, 2013). It is important for the projects unit to document and plan the flow of communication with stakeholders to ensure that all stakeholders are informed and involved in the implementation of the project.
- R. Plan Risk Management defines how to conduct risk management activities for a project. The inputs are the project management plan, project charter, stakeholder register, enterprise environmental factors, and organizational process assets. The output is the risk management plan (PMI, 2013).

- S. Identify Risks: The process of determining risks that can affect the project and documenting their characteristics so as to provide the team with the information needed to the anticipate events (PMI, 2013). It is important to identify the risks of a project in order to be proactive in monitoring the risks.
- T. Perform Qualitative Risk Analysis: You prioritize risks for further assessment and combine their probability of occurrence and impact. This allows you to reduce the level of uncertainty and focus on high priority risks (PMI, 2013).
- U. Plan Risk Responses: Developing options and actions to enhance opportunities and to reduce threats to project objectives by priority. You identify and, as needed, insert resources and activities in the budget, schedule and project management plan (PMI, 2013).
- V. Plan Procurement Plan is the process whereby you document the procurement decisions, specify the approach and identify potential sellers. This process identifies whether it is necessary to get outside support, how to acquire it, and when to acquire it (PMI, 2013).
- W. Plan Stakeholder Management: An appropriate management strategy to effectively engage stakeholders throughout the life cycle; this is developed based on their needs, interest and potential impact. This will provide an actionable plan to interact with project stakeholders who support the project's objectives (PMI, 2013).

Executing Process Group:

This process consists of the activities involved in executing the project according to the project management plan in order to meet the specifications of the project. It includes the management of resources, coordinating, managing stakeholder expectations, and performing the activities of the project. During this process, the results may require updating the baseline, which can include changes in the management plan. Before the changes are made it needs approval from the sponsor (PMI, 2013).

The following is the process SBDCBelize should follow, according to the Standard for Project Management (PMI, 2013).

- A. Perform Quality Assurance: The process of auditing the quality requirements and the result from the quality control measurements. This is measured to ensure the quality standard and to improve the quality. The inputs are the quality management plan, process improvement plan, quality metrics, quality control measurements and project documents. The outputs of this process are the change requests, project management plan updates, project documents updates and organizational process assets updates (PMI, 2013).
- B. Acquire Project Team: The process to confirm whether human resources are available and acquire the team that is necessary to execute the project activities. This process will outline and guide the team selection and responsibilities assignment to achieve a successful project. Inputs are the human resources management plan, enterprise environmental factors, and organizational process assets. The outputs are the project staff assignment, resource calendars and project management plan updates (PMI, 2013).
- C. Manage Project Team: This process involves tracking team performance, providing feedback, resolving issues, and managing team changes to optimize project performance. The inputs are the human resources management plan, project staff assignments, team performance assessments, issue log, work performance reports and organizational process assets. The outputs of this process are the change request, project management plan updates, project documents updates, enterprise environmental factors updates, and organizational process assets updates (PMI, 2013).

- D. Manage Communications: The process of creating, collecting, distributing, storing, and retrieving information about a project in accordance with the communication management plan. This process allows an efficient and effective communication flow between stakeholders. The outputs of this process are the communication management plan, work performance reports, enterprise environmental factors, and organizational process assets. Inputs are project communications, project management plan updates, project document updates and organizational assets updates (PMI, 2013).
- E. Conduct Procurement: The process of identifying and obtaining response, selecting a seller and awarding a contract. The procurement management plan, procurement documents, source selection criteria, seller proposals, project documents, make-or-buy decisions, procurement statement of work and organizational process assets are the inputs. Outputs are the selected sellers, agreements, resources calendar, change requests, project management plan updates and project documents updates (PMI, 2013).
- F. Mange Stakeholder Engagement: The process of communicating and working with stakeholders to meet their needs/expectations, addressing issues as they occur and ensuring proper stakeholder engagement in project activities throughout the project. This process minimizes resistance from stakeholders and increases the chances of achieving project success. The inputs of this process are the stakeholder management plan, communication management plan, change log and organizational process assets. The outputs are the issue log, change requests, project management plan updates, project documents updates, and organizational process assets updates (PMI, 2013).

Monitoring and Controlling Process Group:

According to the PMI (2013), this process group consists of the processes required to track, review, and report the progress and performance of the project. It also identifies whether any changes are required and initiates the corresponding changes. It involves the following processes:

- A. Monitor and Control Project Work: In this process, the performance needed to meet the objective defined in the management plan is tracked, reviewed and reported. This process allows stakeholders to understand the progress of the project, the steps taken so far, and the budget, schedule and scope forecasts. The inputs are the project management plan, schedule forecasts, cost forecasts, validated changes, work performance information, enterprise environmental factors and organizational process assets. Outputs are the change requests, work performance reports, project management plan updates, and project documents updates (PMI, 2013).
- B. Perform Integrated Change Control: In this process, the change requests are reviewed or modifications are made to project documents, deliverables, baselines or project management plan and changes are approved or rejected. The inputs are the project management plan, work performance reports, change requests, enterprise environmental factors and organizational process assets. Outputs are the approval changes requests, change log, project management plan updates, and project documents updates (PMI, 2013).
- C. Validate Scope: The process to validate acceptance of the completed project deliverables. Inputs are the project management plan, requirements documentation, requirements traceability matrix, verified deliverable and work performance data. Outputs are the accepted deliverables, change requests, work performance information, and project documents updates (PMI, 2013).
- D. Control Scope: The status of the project and product scope and the changes to the scope baseline are monitored in this process. This process allows the project baseline to be maintained throughout the project life cycle. The

inputs are the project management plan, requirements documentations, requirements traceability matrix, work performance data and organizational process assets. Outputs are the work performance information, change requests, project management plan updates, project documents updates, and organizational process assets updates (PMI, 2013).

- E. Control Schedule: This process monitors the status of the project activities to update the project's progress and manage changes to the schedule baseline in order to achieve the complete objective. The benefit of this process is that it provides tools to recognize changes in the plan schedule; it also provides corrective and preventive actions and minimizes risks. The inputs are the project management plan, project schedule, work performance data, project calendars, schedule data, and organizational process assets. Outputs are the work performance information, schedule forecasts, change requests, project management plan updates, project documents updates, and organizational process assets updates (PMI, 2013).
- F. Control Costs: The process of monitoring the status of the project to update the project costs and manage the cost baseline. The inputs are the project management plan, project funding requirements, work performance data and organizational process assets. The outputs are the work performance information, cost forecasts, change requests, project management plan updates, and organizational process assets updates (PMI, 2013).
- G. Control Quality: Monitoring and recording results and executing quality activities to measure performance and recommend any necessary changes. This process identifies the cause of poor process or product quality and recommends necessary actions. It also validates the project deliverables and work that meet the requirements specified by the stakeholders for final project acceptance. The inputs are the project management plan, quality metrics, quality checklists, work performance data, approved change requests, deliverables, project documents and organizational process

- assets. Outputs are the quality control measurements, validated changes, verified deliverables, work performance information, changes requests, project management plan updates, project documents updates and organizational process assets updates (PMI, 2013).
- H. Control Communications: Monitoring and controlling communications throughout the project life cycle to ensure the informational needs of the project stakeholder are met. This process ensures information flow among all communication participants. The inputs of the process are the project management plan, project communications, issue log, work performance data, and organizational process assets. The outputs are the work performance information, change requests, project management plan updates, project documents updates, organizational process, and asset updates (PMI, 2013).
- I. Control Risks: The process of implementing the risk response plans, tracking, monitoring, and identifying new risks, and evaluating risks processes throughout the project. The inputs are the project management plan, risk register, work performance data, and work performance reports. The outputs are the work performance information, change requests, project management plan updates, project documents updates, and organizational process assets updates (PMI, 2013).
- J. Control Procurement: This consists of managing procurement relationships, monitoring contract performance, and making changes and corrections to contracts if necessary. The inputs of this process are the project management plan, procurement documents, agreements, approved changes requests, work performance reports, and work performance data. The output are the working performance information, change requests project management plan updates, project documents updates, and organizational process assets updates (PMI, 2013).
- K. Control Stakeholders Engagement: The process of monitoring overall project stakeholders and adjusting plans to engage them. Inputs are the

project management plan, issue log, work performance data and project documents. The output are the work performance information, change requests, project management plan updates, project documents updates, and organizational process assets updates (PMI, 2013).

Closing Process Group

According to the Project Management Standard, this consists of those processes that are carried out to conclude all activities across all project management process groups in order to complete the project phase or contract obligations. In addition, if there is a premature closure of the project for some reason, this is established. At the closure, approval is obtained to formally close the project or phase, conduct post-project or phase-end review, record impacts, and document lessons learned. Also, you should apply any appropriate updates to organizational process assets, archive all the project documents, and close all procurements activities to ensure termination of all contracts (PMI, 2013). This process group involves the following:

- A. Close Project: This phase is to finalize all activities of all the project management process groups to formally complete the project or phase. This process provides lessons learned and a formal ending of project work. The inputs are the project management plan, accepted deliverables and organizational process assets. The outputs are the final product or result transition and organizational process assets updates (PMI, 2013).
- B. Close Procurements: This involves completing each procurement. This process documents agreements and related documentation for future reference. The inputs are the project management plan and procurement documents. The outputs are the closed procurements and organizational process assets updates (PMI, 2013).

4.12 Internal Monitoring and Controlling Methodology

Monitoring and controlling of a project cannot take place in isolation; it requires a clear project management plan. This is a key tool to support project planning and monitoring so that the project can be judged as implementation proceeds (PMI, 2013). According to PMI (2013), the main reasons to conduct monitoring and controlling are:

- To enhance the organization's development by helping it to understand why particular activities have been more or less successful in order to improve performance
- To be accountable to stakeholders
- To ensure informed decision making

The project document should clearly establish a baseline by which progress and performance will be assessed, monitored, and controlled. Both the project documents and the monitoring and controlling arrangements are subject to review and revision during the project life cycle, based on lessons learned and experience. Project documents are primarily the responsibility of the regional partners for regional projects; however, the project manager plays a valuable role in encouraging the regional partner to keep project plans, management, and monitoring and controlling arrangements relevant to the project and development need. The project manager needs to understand the key elements of the project in order for the information collected and reported through the project's internal monitoring and controlling to make sense (European Communities, 2007).

Whatever format is used for a project document, it should provide the following (European Communities, 2007):

 A structure for operational work plans against which implementation progress can then be periodically assessed, such as key activities/tasks, durations, and responsibilities

- An easily understood set of key activities that can be used for planning and reviewing of progress
- The basis for which resources, requirements, budgets and schedules can be prepared
- A highlight of the monitoring, review and reporting tasks within the work

It is crucial to plan the monitoring and controlling system from the outset. Such a system is needed in order to examine progress against agreed performance indicators that will address the core criteria and questions (European Communities, 2007):

- **Relevance**: Does the project or initiative address the needs? Is it consistent with the policies and priorities of the major stakeholders? To what extent is it compatible with other efforts? Does it complement, duplicate or complete?
- **Efficiency:** Are the available resources being used wisely and well? How do outputs achieved relate to inputs used?
- Effectiveness: Are the desired objectives being achieved at outcome/purpose and impact/goal level? Does it add value to what others are doing? To what extent are partners maximizing their comparative advantages?
- Impact: What changes, positive and negative, have occurred, and are these attributable to the initiatives?
- **Sustainability:** will the outcome and impacts be sustained after external support has ended? Will the activities, outputs, structure and process that were established be sustained?

This section of the Final Project covers the monitoring and controlling methodology that the SBDCBelize should include in its Standard Operating Procedure. It is important to integrate a monitoring and controlling process throughout the project

life. The monitoring and controlling should be at each phase of the project life cycle and not just at the end.

Project Document, Project Management Plan, schedule and cost forecasts, enterprise environmental factors, organizational

Activitie

Output

Determine key indicators for the monitoring process. Using the Budget Estimate, schedule estimate, logical framework, Risk

Budget Estimate, schedule estimate, logical framework, Risk

Set up systems to collect information to have indicators to monitoring projects.

Project Document, Project Management Plan, schedule and cost forecasts, enterprise environmental factors, organizational enterprise environmental factors, organizational schedule estimate, logical framework enterprise environmental factors, organizational enterprise environmental ente

Figure 13: Monitoring and Controlling Process

Each project should have a project document before SBDCBelize starts implementing the project. The project document should establish the baseline of the project. This is necessary for each project as the progress and performance will be measured against it. The methodology for monitoring and controlling that SBDCBelize should implement in their standard operating procedure involves the logical framework, project budget, schedule estimates, risk analysis matrix, and stakeholder register matrix. Which will help the Projects Sub-unit at looking at what the project intended to achieve and what impact did it want to make. In monitoring and controlling, we look at efficiency, effectiveness and impact.

The first thing SBDCBelize Projects Sub-unit need to know is: is what they are doing and how they are doing it meeting the requirements of the project. In order to answer some information must be collected first.

First, the SBDCBelize should have a logical framework as a tool for monitoring and controlling the project. The logical framework matrix provides a useful tool for making the logical links between project objectives, specifying indicators and sources of information for the project monitoring (See template in section 4.4.) The tool should be used throughout the project life to measure whether the project is achieving its objective and indicators. Indicators are an important part of monitoring and controlling system because it is what you measure and/or monitor.

In addition, the project budget and schedule estimates provided the baseline information as to what the project would require compared to the cost and schedule of the project. It also states the timeframe of activities and the financial resources to be used. The project sub-unit should keep a copy of the expenses of each project so it can monitor and control the budget of the project. The expenses of a project should be differentiated from in-kind contribution and sponsor contribution. It is important to monitor and control the expenses of the projects as the project need to be kept in budget in order to achieve all its activities. Also, it is important to keep track of the schedule of the project. Each activity in the WBS dictionary should be estimated. Also, each project should have an estimated schedule that will be used to monitor and control the activities as they are being implemented. The schedule is also important when contracting a consultant as it is used to monitor the consultant's deadlines. The budget and schedule estimate are used as a baseline in the progress report.

The risk analysis matrix is used to manage the potential and unwanted risks that can interfere with the achievement of the project's objective (See template in section 4.13). Currently, the projects at SBDCBelize are implemented without

analyzing the risks of a project before its implementation is started. The organization has to be reactive towards the risks that happen in the project life. The risk analysis matrix is an important tool that needs to be implemented in the standard operating procedure in order for the organization to be prepared proactive towards the risks. The risk analysis matrix is part of the monitoring and controlling methodology for SBDCBelize.

The stakeholder register matrix is used to identify and record the main stakeholders and their needs and to ensure that the stakeholders' needs are met through the project outcome (See template in section 4.4) (European Communities, 2007). SBDCBelize does not keep track of its stakeholders and manage their needs. Manage and communicating with each stakeholder is important for each project's success. Once the matrix is completed, it should be revised at each phase and change of the project management plan. The stakeholder register matrix should be included in the standard operating procedure as part of the monitoring and controlling methodology.

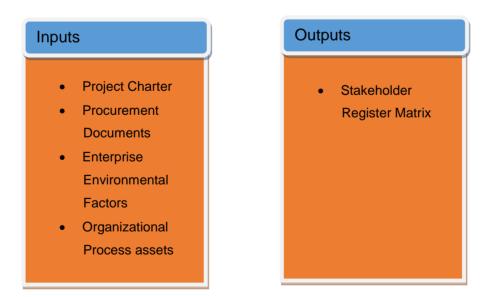


Figure 14: Stakeholder Inputs & Outputs (Source: PMI, 2013)

The information should be analyzed every quarter or as needed. Progress reports are submitted every quarter to the General Manager. The project Sub-Unit would collect, analyze and report.

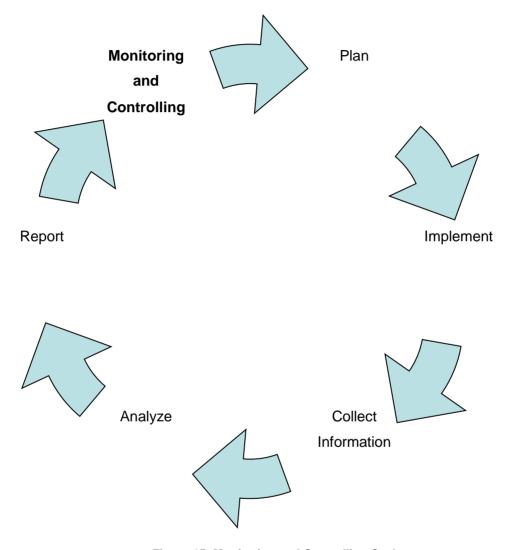


Figure 15: Monitoring and Controlling Cycle

Effective monitoring and controlling requires that adequate time and resources are allocated to the tasks. At present, SBDCBelize does not have the required time or resources available. Therefore, a three-step process is proposed below as part of the monitoring and controlling methodology.

- A project screening to be used to categorize project activities according to the possible risk of not achieving results, using a checklist and a rating scale.
- 2. Identification of specific issues that need to be tracked and monitored.
- 3. The development and use of project monitoring plan. This would help ensure that monitoring tasks are appropriately prioritized. The template can be found chart 14.

Project screening involves the following steps.

- Assembling a table for each ongoing project as well as projects in the pipeline. The table should include basic details such as project name, start/finish date and duration, total value, funding source, lead implementation partner, and information on whether other donors are involved
- 2. Then screening each project activity against any issues related to the risk that may cause a project activity not to meet its objective. A risk rating can be used for each project to help identify what follow-up may be required for the monitoring and controlling activities.

The following are categories of risk to be used for prioritizing projects that need monitoring support and attention.

- No Risk (1): there is no risk of the project not delivering its planned objective and result.
- Low Risk (2): there is low risk of the project not delivering results, but some issues that need follow-up have been identified.
- Medium Risk (3): there are some difficulties that have been identified that will have a negative impact on the project's ability to deliver its expected result, and follow-up is required.

 High Risk (4): High risks have been identified, and the project will likely not deliver its results. Significant support and follow-up are required for this project.

The project screening should be completed with the information that is collected through the progress report, implementation report, field visit, etc.

A screening table, which includes a column for tracking issues that require special attention and specific monitoring, should be used. The information provided by the screening table should be used to establish priorities to be included in the project monitoring plan. The purpose of preparing a project monitoring plan is to think systematically about what needs to be done to monitor the project, as well as when and with what resources. It will help in developing a large overview of the project and better target limited resources for monitoring and controlling support.

For each project, consider the required nature of monitoring or monitoring support that needs to be provided. These can be things like field visits, review attendance workshops, capacity building activities, meetings, etc. Prepare a monitoring plan, which should include the monitoring task, responsibility, timing and any resource implications. The template for the monitoring plan can be found in chart 14.

The next step of the methodology is to collect information about the project. Project progress reports are important sources of information for the project manager to use for monitoring; the implementation officer and/or the contractor are mainly responsible for completing it (European Communities, 2007). The project unit at SBDCBelize should collect information about each project as part of the monitoring and controlling process. Progress reports can have various templates, but the following are sections that need to be included for the report to be effective.

1. Table of contents and list of abbreviations

- **2. Introduction:** basic project information (name, duration, value, key stakeholders, purpose and key results, etc.), project status at the time of reporting, name of person who has prepared the report
- **3. Executive summary and recommendations:** Main issues and recommendations for the attention of decision makers
- 4. Review of progress and performance to date: compared to the project plan, progress towards achieving overall objective, purpose and results. Activities undertaken and resources, budget used, key issues arising and action required
- 5. Work plan for the next period (quarter or annual): results to be delivered, quality and time. Activity schedule including any key milestones and responsibilities. Resources schedule and budget. Risk management and sustainability.
- **6. Annexes to the progress report:** update to the logical framework matrix, update work plan, update annual resource schedule. budget for next period, and other relevant items

Other means of information that the Projects Unit should look to, in the monitoring and controlling process, to ensure the relevance and effectiveness of projects are (European Communities, 2007):

- Ongoing informal contact with stakeholder: informal contacts are important once personal relationships have been developed with stakeholders.
- Other government agencies: while a project might be working through a specific institution, there may be other government agencies working on related or complementary objectives. Collect information that is relevant to monitoring project performance.
- Local media: it is always key to keep an eye on local media to see what is being reported in areas relevant to the projects.

4.13 Templates for Internal Monitoring and Controlling

This section includes templates to be used for the monitoring and controlling methodology. The complete templates can be found in the appendices. With the monitoring and controlling methodology for the SBDCBelize having been defined in the previous section, the templates are provided below.

- 1. Risk Management Matrix
- 2. Project Schedule Template
- 3. Project Budget Template
- 4. Logical Framework Matrix
- 5. Monitoring Plan

Chart 10: Risk Managing Matrix (Source: Caribbean Development Bank, 2016)

RISKS	IMPORTANCE	PROBABILITY	MITIGATION	ASSUMPTION

Chart 11: Project Schedule Template (Source: Caribbean Development Bank, 2016)

MONTH									
Activity	Who?	1	2	3	4	5	6	7	8
1.1									
1.2									

Chart 12: Project Budget Template (Source: Caribbean Development Bank, 2016)

ACTIVITIES/INPUT	UNIT	QUANTITY	COST	PER	COST	PER	PROJECT
		PER	UNIT		QUARTE	ĒR	TOTAL
		QUARTER					

Chart 13: Logical Framework Matrix (Source: Caribbean Development Bank, 2016)

Indicators	Indicators	Data Collection	frequency	responsibili	informati
	definition	methods/source	and	ties	on
	(and unit of		schedule		use/audie
	Measurement				nce
Goal:					
indicator					
ASSUMPTION					
OUTCOME 1:					
INDICATOR					
1.A					
ASSUMPTION					
1.A OUTPUT					
1.1					
INDICATOR					
1.1 A					
ASSUMPTION					
1.1 A					

Chart 14: Monitoring Plan (Source: European Communities, 2007)

Objectives/narrative	Indicators	Data source	Assumptions
summary			
Impact/goal	What are the key quantitative	What are the	What are the factors
What is the longer-term	or qualitative indicators related	sources of	and conditions required
higher-level overall	to the overall objective?	information for	for longer term
objective or improved		these	sustainability?
situation to which the		indicators?	
project will contribute?			
Outcome/purpose	What are the indicators	What are the	What are the factors
What are the specific and	showing whether and to what	sources of	and conditions not
immediate beneficial	extent the project's specific	information for	under the direct control
changes to be achieved by objective are achieved?		these	of the project, which
the project?		indicators?	are necessary to
			achieve the objectives?
Outputs	What are the indicators to	What are the	What external factors
What are the concrete	measure whether and to what	sources of	and conditions must be
outputs that must be	extent the project achieve the	information for	realized to obtain the
delivered to achieve the	envisaged results and effects?	these	expected outputs and
outcome/purpose?		indicators?	results on schedule?
Activities	Inputs/means	What are the	What pre-conditions
What are the key activities	What are the means required	sources of	are required before the
to be carried out and in	to implement their activities	information for	project starts? What
what sequence in order to	e.g. personnel, equipment,	these	conditions outside of
produce the expected	training, supplies, etc?	indicators?	the project's direct
outputs/results?			control have to be
			present for the
			implementation of the
			planned activities?

5 CONCLUSIONS

- 1. The general objective of this document was to create a methodology for monitoring and controlling the implementation of projects carried out by the SBDCBelize to measure the impact and control the quality of the projects that are implemented. The methodology used in this Final Project was developed through a review of SBDCBelize's standard operating procedure, to determine whether the organization's project management standard is in accord with the PMBOK Guide 5th Edition (2013).
- An analysis of the organization's current project management process was conducted in order to understand the process and what is missing of the accredited project management standards. The organization is not following the project management process.
- Templates were created to be included in the organization's standard operating procedure as part of the internal monitoring and controlling process since the monitoring and controlling of a project is important in order to measure the impact and control the risks of the project.
- 4. A methodology was created for the Projects Unit to monitor and administer the projects of the SBDCBelize. It is important to measure the project performance of all projects. Project performance monitoring is done so that the output and outcome can be more effectively managed. This enables the organization to aim its efforts in the correct directions where they will generate the most impact.

6 RECOMMENDATIONS

- It is recommended that the SBDCBelize's Standard Operating Procedure is revised to include the Standard Project Management Process (PMI, 2015) and the templates for the internal monitoring and controlling process.
- 2. The Project Unit should collect the necessary information to conduct the internal monitoring and controlling process. This is necessary in order to measure the performance and impact of projects.
- 3. The current template that the organization has in its Standard Operating Procedure should be revised to be more user-friendly and effective.
- 4. The Project Unit should refer to the Standard Operating Procedure when implementing a project and use the templates for the internal monitoring and controlling process.
- 5. A filling system should be developed for the Project Unit to centralize all information on projects and organizational process assets.

7 BIBLIOGRAPHY

- Belize Trade and Investment Development Service Act Chapter 282, Rev. ed. (2000). Laws of Belize.
- Belize Trade and Investment Development service (2012). Organization History. Retrieved from www.belizeinvest.org.bz
- Business Dictionary (2016). Quantitative Research. Retrieved from http://www.businessdictionary.com/definition/quantitative-research.html
- Business Dictionary (2016). Tool. Retrieved from http://www.businessdictionary.com/definition/tool.html
- Caribbean Development Bank (2016). Program and Thinking Tools. Seven Simple Steps on Managing for Development Results. Retrieved from printed material
- European Communities (2007). Strengthening Project Internal Monitoring. Retrieved from https://ec.europa.eu/europeaid/sites/devco/files/methodology-tools-and-methods-series-strengthening-project-internal-monitoring-200706 en 2.pdf
- Investopedia (2016). Deliverables. Retrieved from http://www.investopedia.com/terms/d/deliverables.asp
- Project Management Institute, (5th ed.). (2013). A Guide to the Project Management Body of Knowledge, (*PMBOK® Guide*). Newtown Square, PA: Project Management Institute, Inc.
- Reference (2016). What different types of Research are there? Retrieved from https://www.reference.com/science/different-types-research-32186866b78f0aa1?qo=cdpArticles
- Roseke, B., (2012). The 5 PMBOK Process Groups. Retrieved from http://www.projectengineer.net/the-5-pmbok-process-groups/
- Roseke, B., (2016). The PMBOK Process Groups. Retrieved from http://www.projectengineer.net/the-pmbok-process-groups/
- Seepersuad, M.M (2012). Belize MSME Policy and Strategy Report. Retrieved from http://www.belizeinvest.org.bz/policies--strategies.html
- Virgina Tech (2016). Primary, secondary and tertiary Source. Retrieved from http://www.lib.vt.edu/help/research/primary-secondary-tertiary.html

Virgina Tech (2016). Types of Information Source. Retrieved from http://www.lib.vt.edu/help/research/info-sources.html

8 APPENDICES

Appendix 1: Project Charter

Date	Project Name:
August 22 nd 2016	Monitoring and Controlling Methdology for the business attention center
Knowledge Areas / Processes	Applicacion Area (Sector / Activity)
Should indicate the knowledge areas and process groups which are related to the project Knowledge areas: Integrating the project Management Scope Management Time Management Cost Management Quality Management Human Resource Management Risk Management Procurment Management Process groups: Initiatiling Planning Executing Controlling Closing	Project Implementation Monitoring and controlling Area
Start date	Finish date
August 22nd 2016	Febuary 17th 2017

Project Objectives (general and specific

General objective:

To create a methodology to monitor and control the implementation of projects in the attention center.

Specific objectives

- To conduct an analysis of the current project management process to better analyze the level of project management practice
- 2. To outline a process to manage the project according to the Project Management standarized process.
- 3. To create the project management templated to be used in the process
- 4. To create a project management methodology for the business attention center
- 5. To define the implementation of the monitoring and control methodology to the organization standard operating procedure.

Project purpose or justification (merit and expected results)

Currently the attention center implements project on entreprenurship development without monitoring and controling the project. To better measure the impact of the project with the entrepreurs and the country economy; the attention center need to implement a methodoloy that allows to measure the impact of the project and control the quality.

Description of Product or Service to be generated by the Project - Project final deliverables

Document will analyze the current management process .

Document with standarized process according to Project management book.

Document with the propose monitoring and controlling plan implementation in the standard operating procedures.

Assumptions

It is assumed that the attention center will provide all the information for the analysis

It is assumed that the organization will follow the standardize process.

It assumed that the organiztion will implment the monitoring and controling in their standar operating system

Constraints

Time to complete the final Graduation project according to the univeristy deadline.

Confidential information on the organization.

List the main risks identified at current stage.

If the information is not avilable to develop a methodology, it might affect the development of a structure monitoring and controlling process, impaciting the scope of the project.

Budget

\$1,000,00US

Milestones and dates

Milestone	Start date	End date	
Completed Graduation Seminar Deliverables	August 22 nd 2016	Sept 16 th 2016	
Graduation Seminar Approval	Sept 19th 2016	Sept 23rd 2016	
Tutoring Process	Sept 26th 2016	Dec. 23rd 2016	
Reading by reviewers	Dec 26th 2016	Jan 13 2017	
Adjustments	Jan 16th 2017	Feb 10 17	
Presentation to board	Feb 13 2017	Feb 17 2017	

Relevant historical information

The organization has been implementing projects sinces 2003 on entrepreurship development. The organization was restructure and the attention center opened doors 3 years ago with the aim to dedicate to the development of entreprenurs in the country. The project have been implemented but the organization to do not have a monitoring and controling methodology in place.

Stakeholders

Direct stakeholders:

Company General Manager

Company Manager

Indirect stakeholders:

Company employeed

Company Project Coordinator

Project Manager: Debbie Alfaro

Signature:

Signature:


Authorized by:

Appendix 2: FGP WBS

Final Graduation Project					
1. Graduation Seminar					
1.1 FGP Deliverables					
1.1.1 Charter					
1.1.2 WBS					
1.1.3 Chapter 1.					
Introduction					
1.1.4 Chapter 2. Theoretical					
Framework					
1.1.6 Annexes					
1.1.6.1 Bibliography					
1.1.6.2 Schedule					
1.2 Graduation Seminar Approval					
2. Tutoring Process					
2.1 Tutor					
2.1.1 Tutor Assignment					
2.1.2 Communication					
2.2. Adjustments of previous					
chapters (if needed)					
2.3 Chapter IV Development					
Results					
2.4 Chapter V. Conclusions					
2.5 Chapter VI					
Recommendations					
3. Reading by Reviewers					
3.1 Reviewers Assignment					
Request					
3.1.1 Assignment of two					

Reviewers								
3.1.2 Communication								
3.1.3 FGP Submission to								
Reviewers								
3.2Reviewers work								
3.2.1 Reviewers								
3.2.1.1 FGP Reading								
3.2.1.2 Reader 1								
report								
3.2.2 Reviewer								
3.2.2.1 FGP Reading								
3.2.2.2 Reader 2								
Report								
4. Adjustments								
4.1 Report of Reviewers								
4.2 FGP Report								
4.3 second review by reviewers								
5. Presentation to Board of Examiners								
5.1 Final Review by Board								
5.2 FGP grade report								
5. FGP End								

Appendix 3: FGP Schedule



Appendix 4. Ki	SK Managing Ma	IUIX		
Risk Managing	matrix			
Name of Project	ot:			
Timeframe:				
Risks	IMPORTANCE	PROBABILITY	MITIGATION	ASSUMPTION
			·	

Add columns as needed

Appendix 5: Project Schedule Template

Project Schedule

Project Name:	
Project Timeframe:	

MONTH									
Activity	Who?	1	2	3	4	5	6	7	8
1.1									
1.2									
1.3									
1.4									
1.5									

ADD COLUMNS AND ROWS AS NEEDED

Appendix 6: Project Budget Template

Project Budget

Project Name:	
Project Timeframe:	

ACTIVITIES/INPUT	UNIT	QUANTITY	COST PER	COST PER	PROJECT
		PER	UNIT	QUARTER	TOTAL
		QUARTER			
1.					
1.1					
1.2					

Insert rows as needed

Appendix 7: Logical Framework Matrix

LOGICAL FRAMEWORK MATRIX

Objectives/narrative summary	Indicators	Data Source	Assumptions
Impact/Goal			
Outcome/Purpose			
Outputs			
Activities	Inputs/Means		

Appendix 8: Monitoring Plan Template

MONITORING PLAN

PROJECT NAME:_	
TIMEFRAME:	

INDICATORS	INDICATORS	DATA	FREQUENCY	RESPONSIBILITIES	INFORMATION
	DEFINITION	COLLECTION	AND		USE/AUDIENCE
	(AND UNIT OF	METHODS/SOURCE	SCHEDULE		
	MEASUREME				
	NT				
GOAL:					
INDICATOR					
ASSUMPTION					
OUTCOME 1:					
INDICATOR					
1.A					
ASSUMPTION					
1.A					
OUTPUT 1.1					
INDICATOR					
1.1 A					
ASSUMPTION					
1.1 A					

INSERT ROWS AS NEEDED

85

Appendix 9: Reviewer's Declaration

I, Ivory Kelly, hereby declare that I have reviewed this Final Graduation Project on

behalf of Miss Debbie Alfaro and provided assistance with copyediting and

proofreading. Below, please find a photocopy of my diploma as evidence that I

have a Master's Degree in English.

If I can be of further assistance, feel free to contact me via any of the means listed

below, or through Ms. Alfaro.

Signed this 17th day of February, 2017,

Ivory Kelly

Phone: (501) 671-2341

ikelly@ub.ed.bz

ivorykellybelize@gmail.com

https://www.facebook.com/ivory.kelly.58

East Carolina University



Upon the recommendation of the faculty and by the authority of the Board of Trustees. East Carolina University hereby confers upon

Ivory Elizabeth Kelly the degree of

Master of Arts

English

with all the rights and privileges thereunto appertaining. Given at Greenville, North Carolina, this sixth day of May, two thousand eleven.

Charman of the Board of Sobernson

Chairman of the Board of Cristices

Theoree W. Rose persident of the State Carolina